State Tourism Office UDGETS DASHBOAR

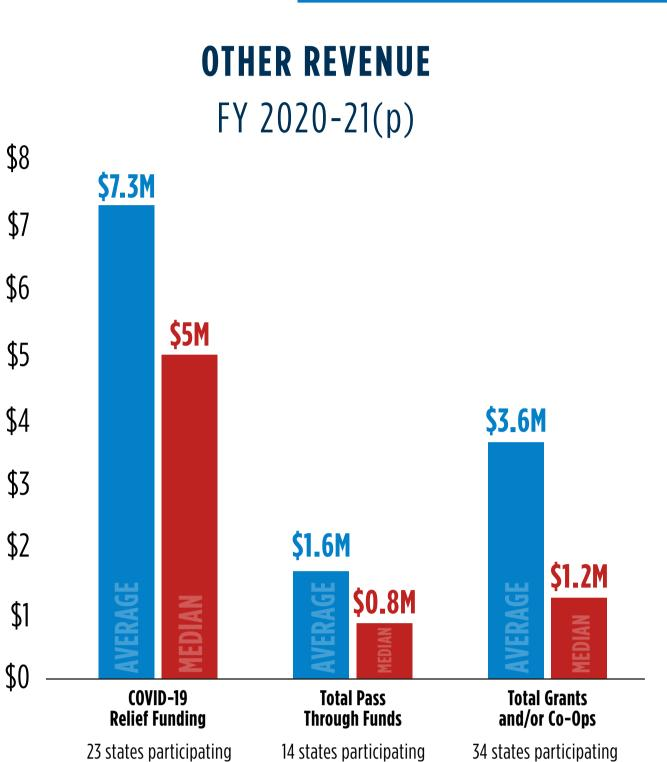
An Overview of FY 2020-21 (p) | (38 States Reporting)

Over the past five years, state tourism funding increased 12%, amounting to more than \$21 million, on average, in FY 2020-21 (p).

2020-21p Average: \$21,214,263 Median: \$17,073,666 2015-16a 2017-18a **▲ 25.9**% (p) 2016-17a 2018-19a Average Annual **^ 2.8**% \$12,905,662 \$12,852,113 \$12,815,800 \$13,857,898 \$13,479,548 a= Actual Spending p = Provisional Budget MARKETING FUNDING FY 2020-21 (p)

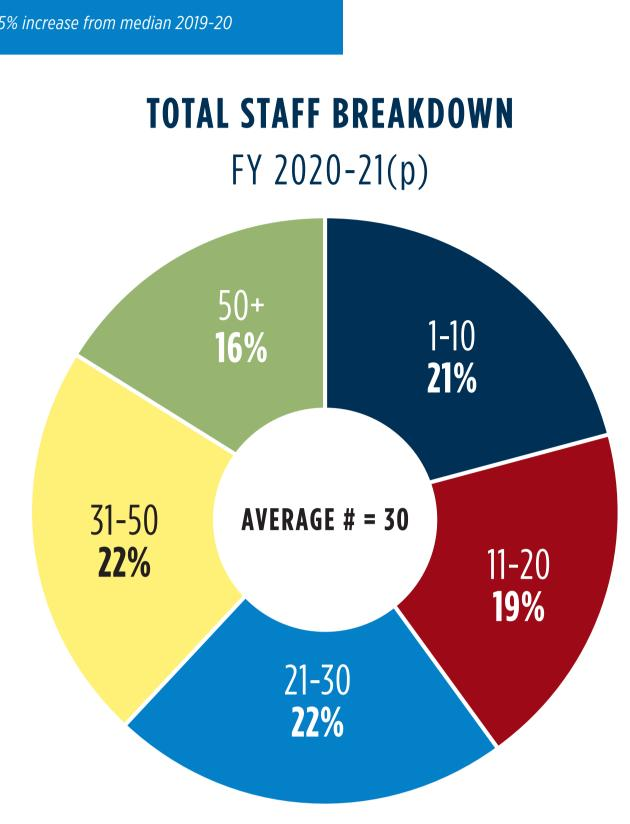
Average: \$12,128,896 (57%) Median: \$10,895,621

14% increase from average 2019-20 (a) | 25% increase from median 2019-20



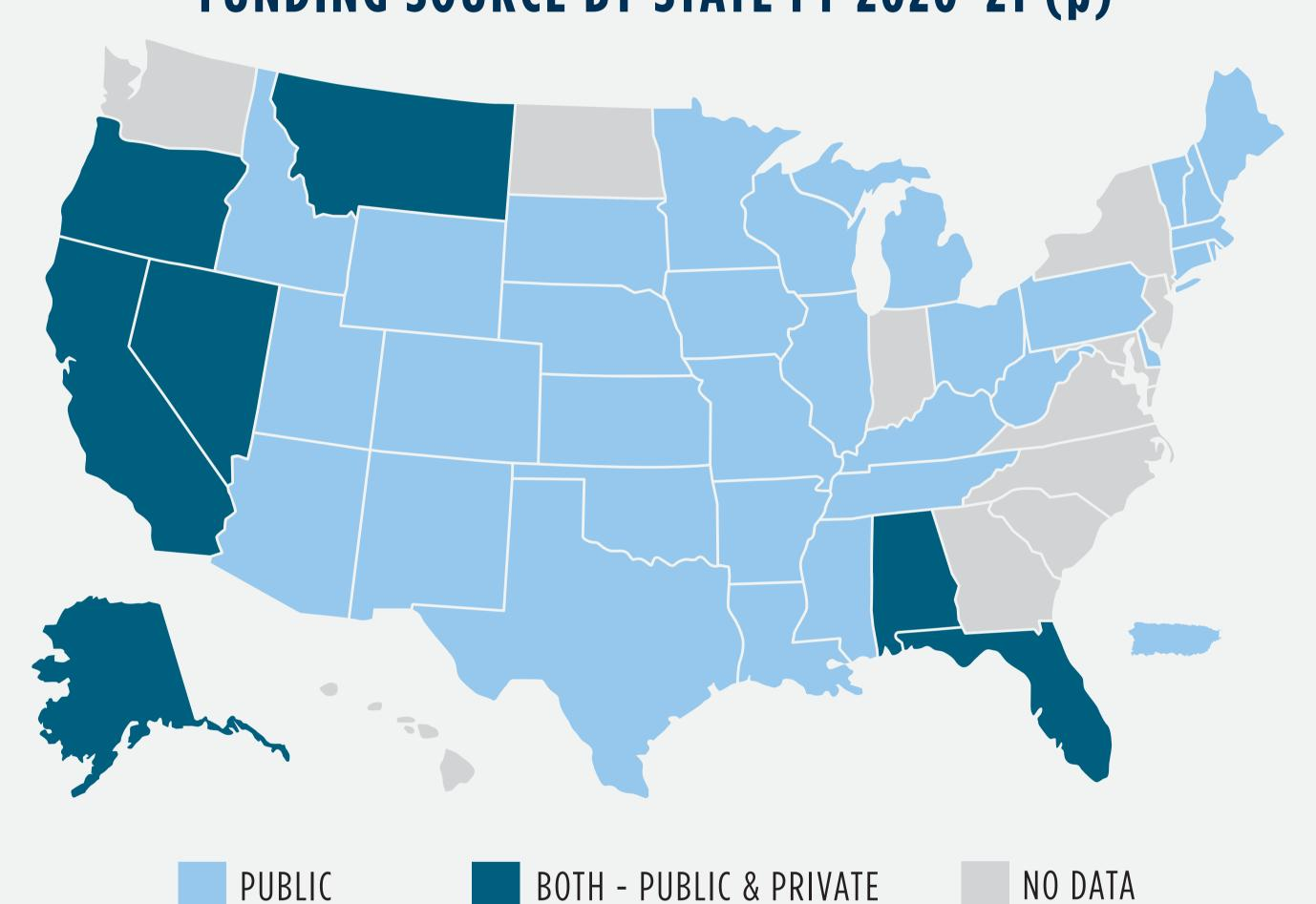
14 states participating

\$ million



FUNDING SOURCE BY STATE FY 2020-21 (p)

34 states participating



COMPARED TO FY 2019-20(a), STATE TOURISM BUDGETS FOR FY 2020-21 (p)...

